AI WOODLAND

3 Bedroom

2 Bathroom

1 Powder Room

Serene Forest Backdrop & Courtyard

Interior 1,348 sqft
Front Yard 112 sqft
Back Patio 145 sqft
Storage 44 sqft

Total 1,683 sqft



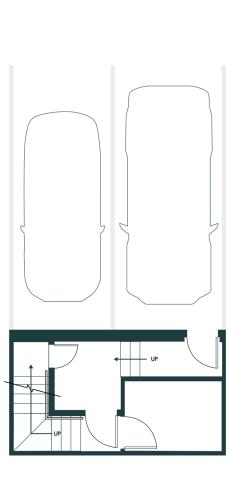
ELISA AT SUNNYSIDE PARK

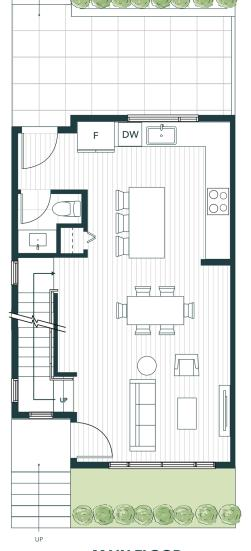
Developed by Hive Development Designed by Aplin & Martin Consultants Ltd.

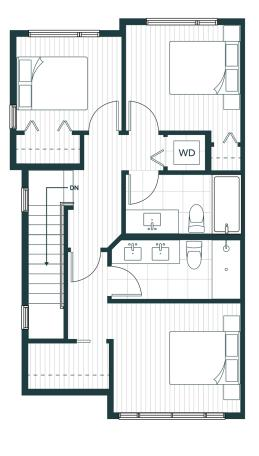
Exclusive Marketing Designs & Sales: Henry Realty - Henry Ma PREC*

Home Gallery 778 537 1989 henry@elisaliving.ca elisaliving.ca









BASEMENT

MAIN FLOOR

SECOND FLOOR

Mirrored Unit: 18

Dimensions, sizes, specifications, layouts, materials, etc. are approximate only and subject to change without notice. Images shown are artistic conceptual renderings only. The developer reserves the right to make modifications to, without limitation, the building design, specifications, features, floorplans, layouts and size of development. This is not an offering for sale. E.&O.E.